Masters Student Needed ASAP!

Graduate Research Assistant Stipend

Research Topic: Pecan Orchard Irrigation Management

Start this summer

Contact: rjheerem@nmsu.edu or 575--646--2921



Measuring Midday Stem Water Potential With a Pressure Chamber

Richard Heerema

Extension Pecan Specialist

New Mexico State University





Scientific Irrigation Scheduling Options

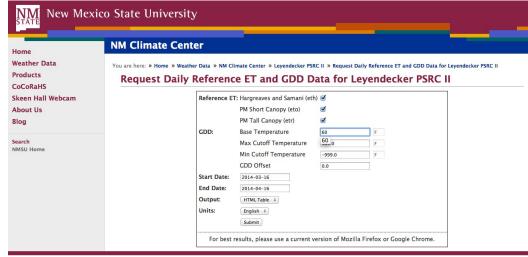
hVp://weather.nmsu.ed

Estimated Evapotranspiration

- Real time: From weather station data
- Long--term historic weather averages

Soil Moisture Monitoring

- Tensiometers
- Electrical Resistance Blocks
- Dielectric Methods



©2014 NMSU Board of Regents - <u>Legal Information</u>





Source: Muños-Carpena, 2004 (UF/IF


Scientific Irrigation Scheduling Options

Or...You can ask the plant!

Plant--Based Techniques:

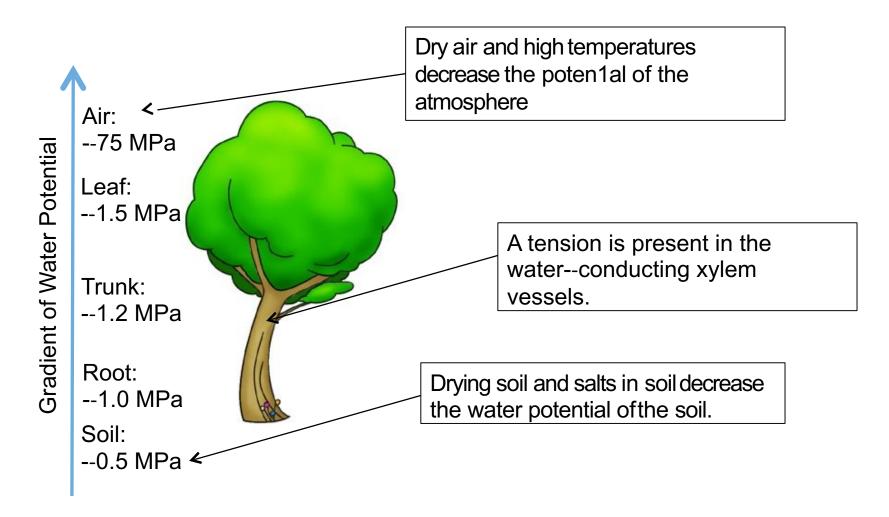
 Leaf or Stem Water Poten1al gives you the <u>physiological water status</u> of the tree. <u>How thirsty is the tree?</u>





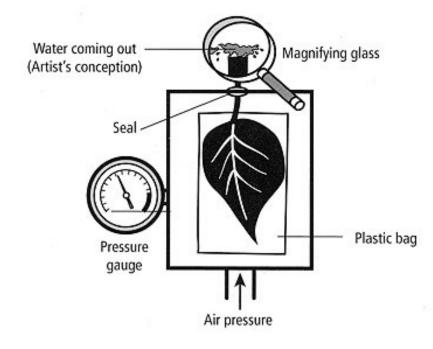
Principle Behind "Water Potential"

Water always moves down a water potential gradient.



The Scholander Pressure Chamber aka The "Pressure Bomb"






The Units:

Megapascal= 10 bars = 145 lb/sq. in

Source: hVp://fruitsandnuts.ucdavis.edu/pressure_chamber/











hVp://pmsinstrument.com/

Different ways to measure plant water potential


Leaf Water Potential

Predawn Leaf Water Potential

Shaded Leaf Water Potential

Midday Stem Water Potential





What leaf should we measure?

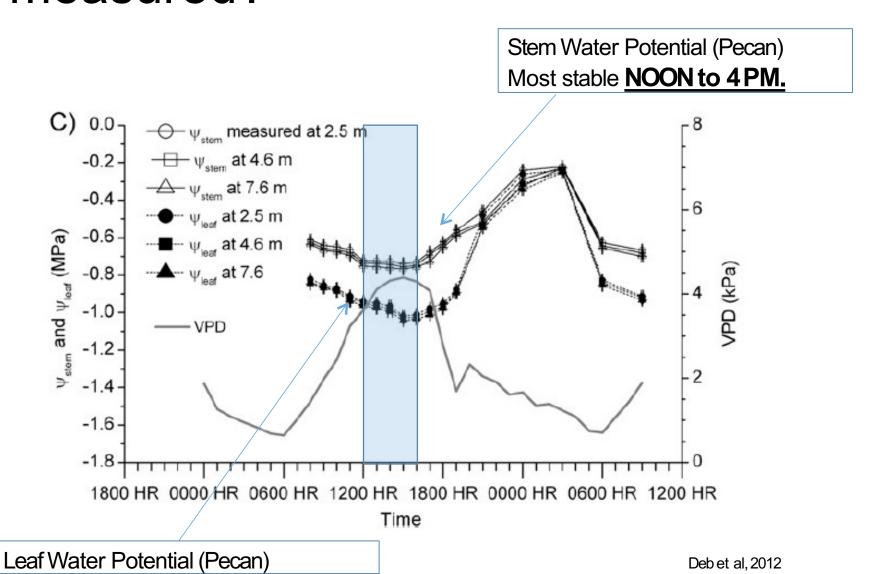
As much as possible, sample the leaves from the lower, <u>shaded</u> part of the canopy— near to the trunk.

Sample mature, healthy, undamaged leaves.

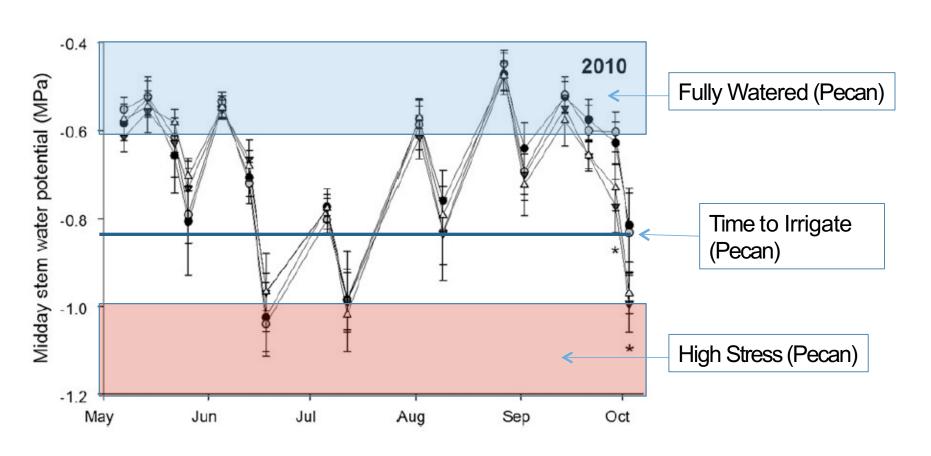
 don't damage the leaves when you're bagging them!



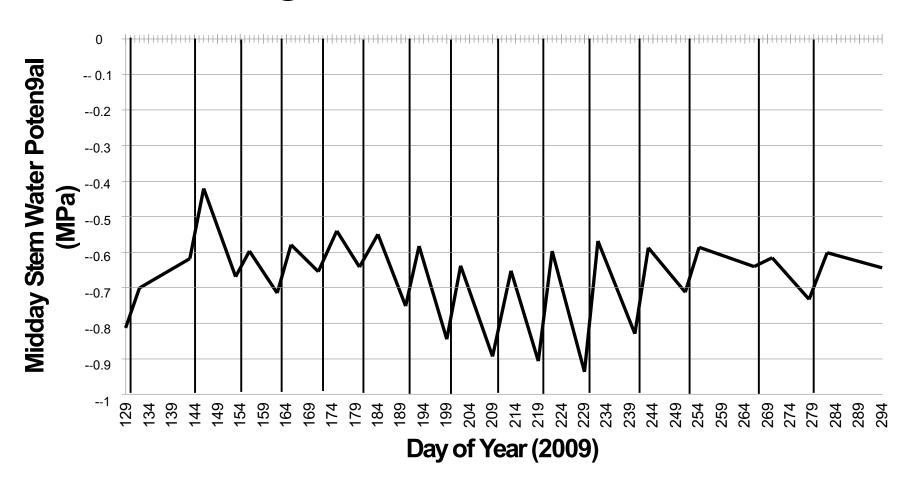
When should *midday* stem water potential be measured?



Midday Stem Water Potential



Water Status of Flood--Irrigated Pecan Trees



Questions?





















Midday Stem Water Potential

Midday stem water potential values are influenced by both temperature and relative humidity. The table below gives values of midday stem water potential (in bars) for a fully watered walnut tree under varying conditions of temperature and relative humidity. This value is known as the fully watered baseline.

Temperature (°F)	Air Relative Humidity (RH, %)						
	10	20	30	40	50	60	70
60	-3.8	-3.7	-3.6	-3.5	-3.3	-3.2	-3.1
65	-4.0	-3.9	-3.7	-3.6	-3.5	-3.3	-3.2
70	-4.2	-4.1	-3.9	-3.7	-3.6	-3.4	-3.3
75	-4.5	-4.3	-4.1	-3.9	-3.7	-3.5	-3.3
80	-4.8	-4.6	-4.3	-41	-3.9	-3.7	-3.5
85	/-5.1	-4.9	-4.6	-4.4	4.1	-3.8	-3.6
90	-5.6	-5.2	-4.9	-4.6	4.3	-4.0	-3.7
95	-6.0	-5.7	-5.3	-4.8	-4.6	-4.2	-3.9
100	-6.5	-6.1	-5.7	-5.3	-4.9	-4.5	-4.0
105	-7.2	-6.7	-6.2	-5.7	-5.2	-4.7	-4.2
110	-7.8	-7.3	-6.7	-6.2	-5.6	-5.0	-4.5
115	-8.6	-8.0	-7.3	-6.7	-6.0	-5.4	-4.7
120	-9.5	-8.8	-8.0	-7.3	-6.5	-5.8	-5.0

Source: hVp://ceglenn.ucdavis.edu/files/44593.pdf

Plant Moisture Stress PMS Instrument Company)

Model 615 \$3000

Model 600 \$2500 + 260

Pump--up \$1545